Ruijie | Reyce

RG-RAP6262 Wi-Fi 6 AX3000 High Performance Outdoor Access Point

DATASHEET



Highlights

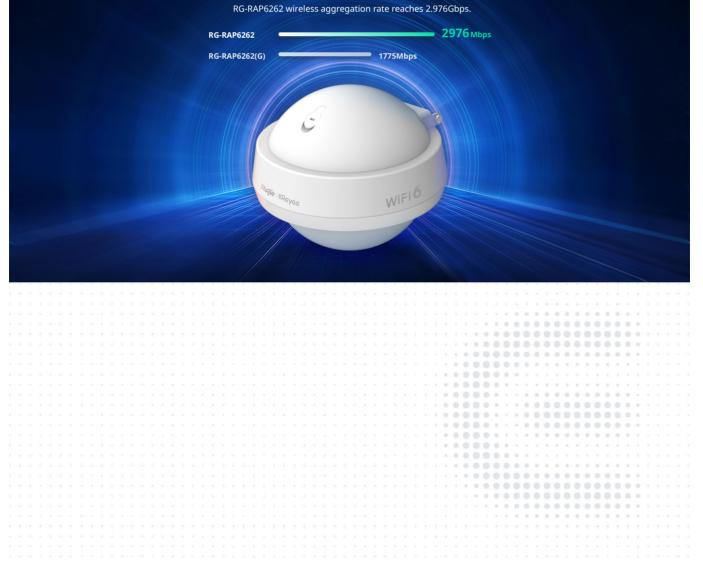
- UFO' design, a perfect blend of high performance and full coverage.
- Enter the era of ultra-high Wi-Fi 6 speed.
- Extra-distance access point deployment with SFP port.
- IP68 protection, rock-solid in harsh environments.
- Easily expand extra outdoor Wi-Fi with Reyee Mesh.





Enter the Era of Ultra-high Wi-Fi 6 Speed

With a revolutionary combination of OFDMA and 1024QAM, the latest 802.11ax standard, and the 160MHz band,






THE PROPERTY AT

Support Extra-Distance Access Point Deployment

With gigabit SFP port, the device supports up to 20km transmission from datacenter with single mode fiber


20km






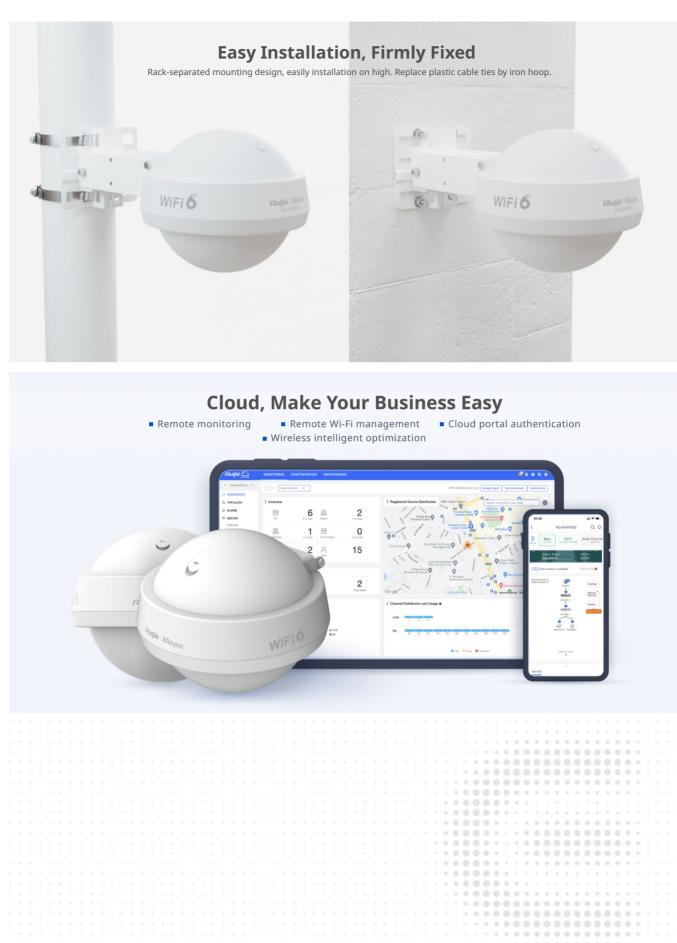
Omni-directional Coverage with Long Range

Built-in 5 high gain antennas, supports full coverage with radius of 100 meters at 2.4GHz, and 300 meters at 5GHz*.





Highlight Features





Basic Feature		
Wi-Fi Standards	Wi-Fi 6 (IEEE 802.11ax) Wi-Fi 5 (IEEE 802.11ac Wave 2) Wi-Fi 4 (IEEE 802.11n) IEEE 802.11a IEEE 802.11b/g	
MIMO	2.4GHz, 2×2, MU-MIMO 5GHz, 2×2, MU-MIMO	
Max. Wi-Fi Speed	2.4GHz: 574Mbps 5GHz: 2402Mbps	
Antenna	5	
Antenna Type	Built-In Omnidirectional	
Antenna Gain	2.4GHz: 3dBi 5 GHz: 4dBi	
Transmit Power	EIRP: \leq 32dBm (2.4GHz) \leq 34.7dBm (5GHz) country-specific restrictions apply Myamar: 2400 MHz~2483.5 MHz \leq 20 dBm 5150 MHz~5350 MHz \leq 23 dBm 5470 MHz~5850 MHz \leq 25 dBm Thailand: 2400 MHz~2483.5 MHz \leq 20 dBm 5470 MHz~5725 MHz \leq 20 dBm 5470 MHz~5725 MHz \leq 30 dBm	
Fixed Ports	1 × 10/100/1000 Base-T port 1 × 1GBase-X SFP port 1 × DC port 1 × Reset button	
Max. Clients	512	
Recommended Clients	110	
Max. SSIDs	8	
Recommended Wi-Fi Coverage Radius	2.4GHz: 50 meters 5GHz: 150 meters The Wi-Fi coverage is related to the installation environment of the access point.	



	Basic Feature
Max. Wi-Fi Coverage Radius	300 Meters
Operation Frequency Bands	802.11b/g/n/ax: 2.400 GHz to 2.4835 GHz 802.11a/n/ac/ax: 5.150 GHz to 5.350 GHz, 5.470 GHz to 5.725 GHz, 5.725 GHz to 5.850 GHz country-specific restrictions apply
	Software Feature
	WLAN Basic Features
Power Adjustment	\checkmark
Frequency Bandwidth	2.4 GHz: Auto/20/40 MHz 5 GHz: Auto/20/40/80/160 MHz
Roaming	Layer 2 roaming Layer 3 roaming
OFDMA	\checkmark
Beamforming	\checkmark
WMM	\checkmark
Radar Signal Detection and Frequency Hopping (DFS)	\checkmark
	WLAN Security
Wi-Fi Password	16 Digits
Security Mode	WPA-PSK, WPA2-PSK, WPA/WPA2-PSK
Blacklist and Whitelist	\checkmark
	Enhanced User Experience
Wi-Fi Optimization	\checkmark
STA Limit	\checkmark
Removing Low-RSSI STAs	\checkmark
Adjusting Sending Rate of Beacon and Probe Response	\checkmark



	Software Feature
Syslog Recording Why Users Lose Connection	\checkmark
Auto Channel and Power Adjustment on Cloud	\checkmark
RSSI Threshold for STA Access	\checkmark
Load Balancing	\checkmark
	Networks
Network Access Mode	PPPoE Client DHCP Client Static IP
VLAN	\checkmark
DHCP Server	\checkmark
	System
Cloud Management	\checkmark
APP Management	\checkmark
APP Upgrade	\checkmark
APP Restart	\checkmark
Scheduled Restart	\checkmark
Default Access/Password	10.44.77.253 No Password Required by Default
Local Upgrade	\checkmark
Online Upgrade	\checkmark
Dual-bin Backup	\checkmark
Factory Reset	\checkmark
Language	Chinese English
System Log	\checkmark



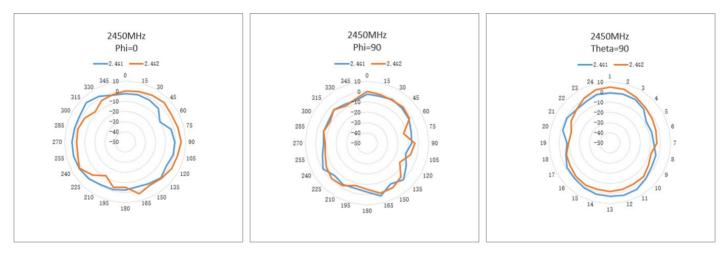
	System	
Diagnostics	\checkmark	
Network Check	\checkmark	
Physical		
LED Indicator	1 × System LED indicator 1 × Wi-Fi LED indicator 1 × SFP LED indicator 1 × LAN LED indicator	
Buttons	1 × Reset button	
Dimensions (W \times D \times H)	230 mm x 230 mm x 195 mm (Without Mounting Bracket)	
Weight	≤1.4 kg (Without Mounting Bracket)	
DC Port Dimensions	Outer Diameter: 5.5 mm Inner Diameter: 2.1 mm Length: 10 mm	
Installation	Wall-Mountable/Pole-Mountable	
Mounting Bracket Dimensions (W × D × H)	155mm x 129mm x 35mm	
Mounting Hole Pattern	65 mm x 110 mm	
Mounting Hole Diameter	9 mm	
Pole Diameter	70 mm to 140 mm	
Power Supplies	IEEE 802.3at PoE DC 12V/2A	
Power Consumption	< 24W	
PoE Power Budget	NA	
Environmental		
Operating Temperature	-30°C ~ 65°C	
Storage Temperature	-40°C ~ 85°C	
Operating Humidity	0% ~ 100% Noncondensing	



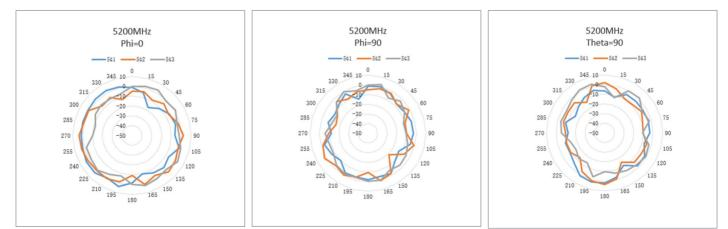
Physical		
Storage Humidity	0% ~ 100% Noncondensing	
IP(Ingress Protection)	IP68	
Port Surge	4kV	
MTBF	> 400000H	

Antenna Schematic

2.4GHz



5GHz



Package Contents

Package Information	RG-RAP6262
Access Point	1
Power Adapter	0
Quick Start Guide	1
Cat5E UTP Cable	0
Mounting Bracket	1
Rack-mount Brackets	1
Screw	2 × M8×20 4 × M8×60
Warranty Card	1
Package Weight	4.62 kg
Package Dimension (w x d x h)	475 mm x 305 mm x 270 mm

Ruíjie | Rcycc

Redefine your easy network

Copyright ©2000-2023 Ruijie Networks Co., Ltd. All rights reserved.

No part of this document may be reproduced or transmitted in any form or any means without prior written consent of Ruijie Networks Co., Ltd.

Notice

This content is applicable only to regions outside the China mainland. Ruijie Networks Co., Ltd. reserves the right to interpret this content.

The information contained herein is subject to change without notice. Nothing herein should be construed as constituting an additional warranty. Ruijie Networks Co., Ltd. shall not be liable for technical or editorial errors or omissions contained herein.



Ruijie Networks Co., Ltd. Building 19, Juyuanzhou Industrial Park, No.618 Jinshan Road, Cangshan District, Fuzhou, Fujian, China Website: https://www.ruijienetworks.com