



User Manual

Door Camera DRC-4CPN3



www.commax.com COMMAX Co.,Ltd.



- · Thank you for purchasing COMMAX products.
- Please carefully read this User's Guide (in particular, precautions for safety) before using a product and follow instructions to use a product exactly.
- The company is not responsible for any safety accidents caused by abnormal operation of the product.



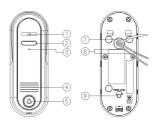
- 1. The names of Each Part
- 2. Wiring & Installation
- 3. Package
- 4. Specification



1. The names of Each Part

Front side

Back side



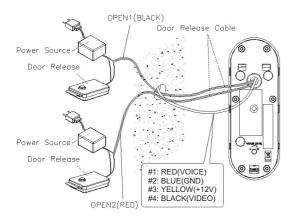


- ① Camera
- $\ \ \, 2 \ \, \mathrm{LED} \, \, \mathrm{Lamp}$
- ③ Microphone
- ④ Speaker
- (5) Call Button

- 6 Mounting Holes
- 7 Monitor cable
- ® Door release cable
- Volume control

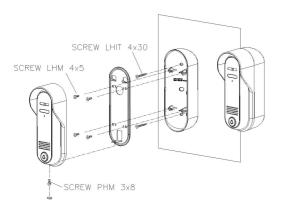


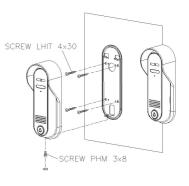
2. Wiring & Installation



[FIG-3]

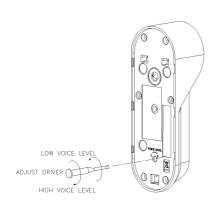
- Align holes on the wall where the unit is to be installed with mounting brackets hole and secure.
 - FIG-1 : Install the camera at a 30° angle to the left (install the bracket in reverse to angle 30° to the right)
 - FIG-2 : Install the camera at a perpendicular angle to the front
- Wire the household monitor cables as shown below with matched polarity as picture below[FIG-3]
- (#1:RED/VOICE, #2:BLUE/GND, #3:YELLOW/DC12V, #4:BLACK/VIDEO)
- 3. Wire the door release cable as shown in the diagram.[FIG-3]
- 4. Tighten using bolts and a wrench, then cover using the AL. screw covers.



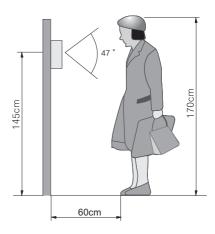


[FIG-1] [FIG-2]

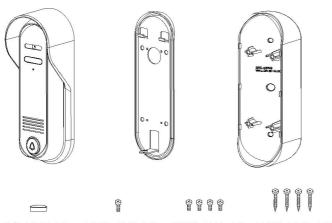
 You can adjust speaker volume using driver as shown below. [FIG-4] Please refer to the below images regarding the installation position of the product.



[FIG-4]







M/T HOLE CAP SCREW PHM 3*8 SCREW LHM 4*5 SCREW LH1T 4*30



4. Specification

specification Model	DRC-4CPN3	
Image Sensor	CMOS 1/3"	
Sensor Resolution	0.52 megapixel	
Power source	12V === (supplied from the Monitor)	
Wiring(household)	Polar 4 wires	
Call mode	Duplex	
Camera angle	97°(D), 74°(H), 47°(V)	
Format	NTSC or PAL STANDARD	
Horizontal / vertical Frequency	15.734 KHz / 60 Hz or 15.625 KHz / 50 Hz	
Lamp	Built-in white LED (automatically turns on in night)	
Low illumination	0.1 LUX (Up to 300mm in front of the camera)	
Workable temperature	-10 ℃ (tested up to -40 ℃) +50 ℃	
Dimension(mm)	59(W) x 164(H) x 42.1(D)	
Weight(g)	415g (B/K included)	
Warranty Period	1 year	
Environment Condition	Storage Temperature	-40 °C to 50 °C
	Storage Humidity	Less than 90 %

COMMAX

COMMAX Co.,Ltd.

513-11, Sangdaewon-dong, Jungwon-gu, Seongnam-si, Gyeonggi-do, Korea Int'l Business Dept.: Tel.; +82-31-7393-540~550 Fax.; +82-31-745-2133 Web site: www.commax.com